

### RGB LASER ILLUMINANCE METER TM6102 RGB LASER LUMINANCE METER TM6103 OPTICAL POWER METER TM6104

### Definitively Measure the White



# Specially Designed for RGB Lasers

Cut Adjustment Time in Half with White Balance Navigation





# Made for RGB Lasers

**Redefining World Standards** 

# Resolve Laser Photometry Issues to Get the Most Out of Laser Displays







Advanced Proprietary Technology to Definitively Measure the Color and Brightness of Laser Lights

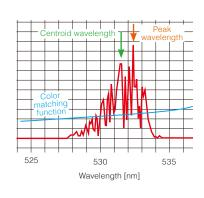
### **Discrete Centroid Wavelength Method**

Combining the centroid wavelength measurement performance of an optical spectrum analyzer with the ease of use of a colorimeter

#### Notes on Laser Photometry

### Multiple Peaks in the Laser Spectrum

Compared to the wavelength range of visible light from 400 nm to 700 nm, laser light has an extremely narrow spectrum. However, when only the wavelength range of a monochrome laser is measured, a complex spectrum is often generated (see figure to right). As you can see, there is a significant difference between the centroid wavelength and the maximum peak wavelength, either of which is needed to calculate chromaticity. Since the spectrum of laser light in particular fluctuates greatly due to temperature, it is necessary not only to take measurements with high accuracy that can normally only be accomplished with an instrument such as an optical spectrum analyzer, but also to measure the centroid wavelength that tracks such fluctuations.



# Accurately Measure Centroid Wavelength and Optical Power

RGB Centroid Wavelength Measurement Resolution: 0.01 nm Chromaticity (x, y) Coordinate Output Resolution: 0.00001

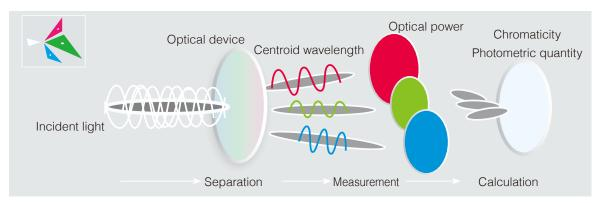


#### The Ultimate Solution for Lasers

#### The Discrete Centroid Wavelength Method for Laser Photometry

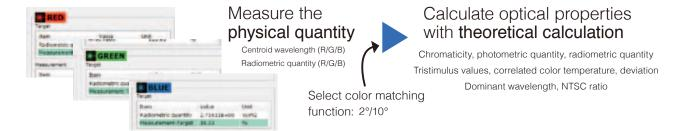
Achieve accurate laser photometry with real-time measurement of centroid wavelength and optical power.

- 1. Separate incident light into each RGB wavelength using optical devices
- Simultaneously measure centroid wavelength (minimum resolution: 0.01 nm) and optical power (radiometric quantity) for RGB wavelengths
- 3. Calculate chromaticity and photometric quantity using color matching functions (2°, 10°)
- 4. Simultaneously output a total of 11 optical properties



Discrete Centroid Wavelength Method

### A Completely New Method for Accurate Color Measurement of Laser Light Sources

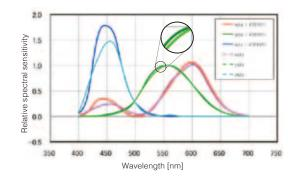


#### Barriers to Laser Photometry

### Approximation Limit for Color Matching Functions

Normally, tristimulus and other colorimeters use a combination of optical filters to approximate color matching functions. However, there are limitations to the degree to which optical filters (physical filters) can approximate color matching functions.

Since the spectral width of a monochromatic laser is extremely narrow, both the approximation error for the color matching function and the variability inherent in the filter (individual differences) appear as differences in the measured values.



# White Balance Navigation for Lasers

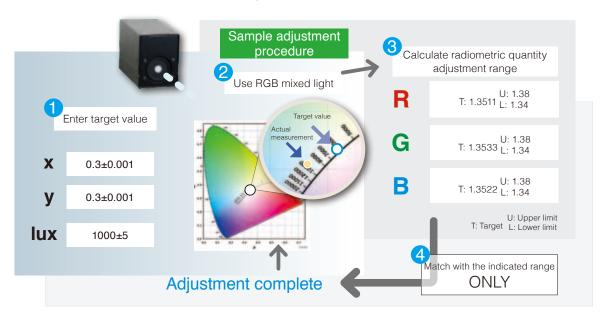
# Navigate White Balance Adjustments with RGB Radiometric Quantities

Cut Work by 50% by Eliminating Rework

Cut Work by 50% with RGB Mixed Light Input

#### White Balance Adjustment Assistance Function Indicates the Optimum Route

Make adjustments to the target color (chromaticity) and brightness (photometric quantity) simply by matching the radiometric quantities for RGB with the specified ranges. Simultaneously adjusting chromaticity and photometric quantity, which is difficult with the conventional tristimulus method, greatly reduces balance adjustment work. This unique adjustment navigation function from HIOKI links with target values within tolerance (upper and lower limits) to automatically set the adjustment range.



## Built-in Physical Quantity Correction Function to Minimize Differences between Instruments

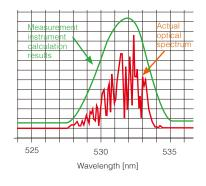
Two physical quantity correction functions are built in: centroid wavelength offset correction and radiometric quantity gain correction. Correction is applied according to the user's standard light source, minimizing any differences between instruments when multiple units are used. This is one of the major features of the discrete centroid wavelength method, which is not influenced by optical filters. This function is indispensable when making white balance adjustments in demanding conditions.

#### Mysteries of Laser Photometry

# Why Do Some Colors Look Different Even When They Have the Same Chromaticity Values?

Why does measuring laser light sources result in values that are different from the actual colors, unlike measuring conventional LED or light bulbs? And when this occurs, do you simply make visual adjustments to the white balance for lack of a more quantitative method to correct for the discrepancy?

Wavelength measurement performance is important in order to get  $\Delta xy$  to the 0.001 level, as with the white balance in a television with a wide color gamut. For lasers with a spectral width of several nm, it is not possible to correctly calculate the centroid wavelength with a measuring instrument that has an insufficient spectral wavelength width measuring.



# **Uniformity Evaluation**

# Delivering the Measurement Reliability Required for Uniform Evaluations

#### **Reliable Traceability**

#### Precise Irradiance Evaluation Using Laser Light Sources

An all-new calibration environment was developed for this new RGB laser optical measurement instrument. This allows highly precise evaluations of RGB lasers with not only optical power meters but also illuminometers and luminance meters.

Accurate laser measurement is guaranteed, providing highly reliable measurements that can be traced to national standards.

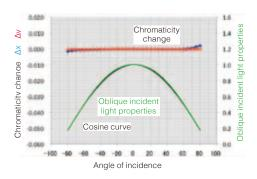
#### **Reliable Incident Light Properties**

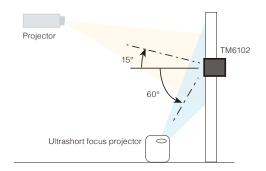
\*TM6102

#### Low Incidence Angle Dependence Essential for Ultrashort Focus Projector Evaluation

Chromaticity measurement that is not affected by angle of incidence is required to measure the illuminance of a projector. Low dependency on the angle of incidence is an important property in order to evaluate products with a large angle of incidence in particular, such as ultrashort focus projectors.

Further, since the oblique incident light properties of the RGB LASER ILLUMINANCE METER TM6102 are similar to the cosine law for angle of incidence, it can be used in the same manner as a conventional illuminometer.





#### **Optimum Optical Parts**

#### Low Reflection Paint to Minimize the Influence of Irregular Reflections

All parts around the light entrance are coated in a special low reflection paint so that measurements will not be affected by light reflecting off of the instrument. This keeps reflected light to a minimum and improves the instrument's reliability.



#### Laser Photometry Basics

#### World's First: Using a Monochromatic Irradiance Evaluation Device with a Laser

Photometric instruments that are calibrated with a standard light bulb that has a wide range of wavelengths are not optimized for a single wavelength light source such as laser light, so unexpected results may occur.

In order to solve this problem, we have established with the technical support of the National Institute of Advanced Industrial Science and Technology (JAPAN) an evaluation system that can calibrate monochromatic irradiance using a laser. The result is an in-house system that can evaluate irradiance with high precision.





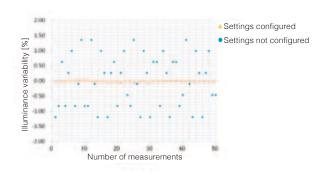
# **Display Solution**

### Laser Display Evaluation

#### **Improved Production Efficiency**

#### Max. 300Hz Modulated Light Function for Displays with a Wide Color Gamut

A modulated light function that takes stable measurements by adjusting the measurement timing to the modulation frequency of the display is built in. This makes average processing unnecessary, and the testing time can be shortened. Settings from 10 Hz to 300 Hz are possible for compatibility with the high-speed refresh rates of wide color gamut 4K and 8K displays and headmounted displays (HMD) that support 3D. The actual operating frequency can also be confirmed with the synchronization signal measurement function.

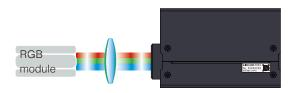


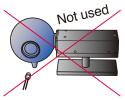
#### **Reduced Capital Investment**

#### **RGB** Laser Module Evaluation

Since RGB mixed light can be input directly, the optical properties of RGB laser modules can be evaluated easily with a single measuring instrument. Conventional equipment in combination with an optical power meter or spectrometer are no longer needed.

These products can be used for a wide variety of applications, such as evaluating optical devices, by taking measurements at the front and back of lenses and MEMS mirrors.






#### **Turnkey Solution**

#### Multipoint Measurements for Laser Displays and Laser Projectors

In order to evaluate displays for ANSI lumen and other characteristics, it is necessary to test with multiple illuminometers and luminance meters. To accommodate multiunit configurations, the products feature a display-free design with all controls located on the rear panel, minimizing the amount of space needed on the workbench.

The LAN interface ideal for building multipoint measurement systems also makes it easy to connect the meters to existing production systems.





\*12 inches: 4:3 250 mm × 180 mm (9.84 in x 7.09 in)

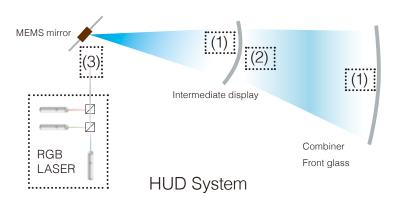
# Lineup

### Convenient Features and Applications



### Applicable in Any Measurement Scenario

Choose from three models to measure any display unit, including the latest HUDs (heads-up displays).

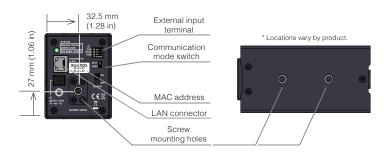


- (1) Measurement of projection surfaces, such as combiners: RGB LASER ILLUMINANCE METER TM6102
- (2) Screens, backlights: RGB LASER LUMINANCE METER TM6103
- (3) Evaluation of optical modules: OPTICAL POWER METER TM6104

### Screw Mounting Holes on Bottom and Rear Surfaces

All three meters use the same small casing, with screw mounting holes on the bottom and rear surfaces for building systems with multiple units.

(1/4-20UNC Depth: 7.5 mm (0.3 in))



#### **Applications**

#### Monitoring Application: RGB Laser Utility

Use the control commands that have been released for TM6102/TM6103/TM6104 to build a system tailored to your own advanced control and production lines.

In addition, use the included RGB Laser Utility application for monitoring measured values to measure standard values such as the white balance assistance function.

Applicable models
TM6102/TM6103/TM6104

Operating system

Windows 7 (32 bit/64 bit), Windows 8 (32 bit/64 bit),

Windows 10 (32 bit/64 bit)



-		(, 5 , , ,	, , , , , , , , , , , , , , , , , , , ,		
RGB Laser Measuring Instruments		RGB LASER ILLUMINANCE METER TM6102	RGB LASER LUMINANCE METER TM6103	OPTICAL POWER METER TM6104	
External Appearance					
	Ac	curacy is guaranteed with a laser light source. Ac	Accuracy curacy is not guaranteed with standard illuminar	nt A (light bulb).	
Accuracy guarantee temperature and humidity range		Temperature: 23°C ±5°C (73°F ±9°F), Humidity: 80% RH or less (Warm-up: 30 minutes or longer)			
Radiometric quantity	Relative accuracy	±4.6% rdg. (473 nm, 40 μW) Standard (532 nm, 60 μW) ±4.6% rdg. (633 nm, 80 μW)	±4.6% rdg. (473 nm, 40 μW) Standard (532 nm, 60 μW) ±4.6% rdg. (633 nm, 80 μW)		
	Accuracy	±6.5% rdg. (532 nm, 9 mW/m²)	±8% rdg. (532 nm, 3 W/sr m²)	±4.2% rdg. (473 nm, 0.1 mW) ±4.2% rdg. (532 nm, 0.1 mW) ±4.2% rdg. (632.8 nm, 0.1 mW)	
Centroid wavelength	Blue		±0.5 nm (435.8 nm mercury lamp)		
	Green	±0.5 nm (546.1 nm mercury lamp)			
	Red	±0.5 nm (632.8 nm, 0.1 mW)			
		Basic Specifications			
Radiometric quantity	Measurement parameter	Irradiance	Radiance	Radiant flux (Optical power)	
	Measurement range	0.0002 to 200 [W/m²]	0.002 to 600 [W/srm <sup>2</sup> ]	0.00001 to 130 [mW]	
Centroid wavelength measurement	Blue	435 nm to 477 nm			
	Green	505 nm to 550 nm			
range	Red	615 nm to 665 nm			
Photometric quantity	Measurement parameter	Illuminance	Luminance	Luminous flux	
	Measurement range	0.2 to 110 000 [lx]	2 to 300 000 [cd/m²]	10 µlm to 60 lm	
	Specified conditions	Centroid wavelength: 473 nm, 532 nm, 632.8 nm/RGB radiometric quantity output ratio: Ratio based on D65 chromaticity If the radiometric quantity is less than 10% of the range full scale, use of centroid wavelength input mode (fixed) is recommended.			
Measured field diameter			Close contact: Approx. \$\phi12 \text{ mm (0.47 in)} 5 \text{ mm (0.20 in): Approx. \$\phi14 \text{ mm (0.55 in)} 10 \text{ mm (0.39 in): Approx. \$\phi16 \text{ mm (0.63 in)}		
Measured field angle			Approx. 22° *1		
Oblique incident light properties		Cosine law approximation			
Light receiving diameter		φ11.3 mm ±0.1 mm (0.44 in ±0.0039 in)		φ11.3 mm ±0.1 mm (0.44 in ±0.0039 in)	
Measurement time		15 ms to 460 ms			
Correction function		Centroid wavelength input mode, centroid wavelength offset, radiometric quantity gain, chromaticity value xy offset, photometric quantity gain			
Dark measurement		Judgment of dark measurement result, averaging, dark estimation			
Other Measurement parameters		Tristimulus values XYZ, chromaticity (xy, u'v'), correlated color temperature, Delta uv, dominant wavelength, NTSC ratio, white balance target value of radiometric quantity			
White balance adjustment support functions		Parameters: Target value of photometric quantity, tolerance of photometric quantity, target value of chromaticity (x, y), tolerance of chromaticity (x, y)			
Modulated light function		Modulation frequency setting range: 10 Hz to 300 Hz, Modulation frequency measurement range: 10 Hz to 300 Hz			
Interface		LAN (TCP/IP) * A display is not available on the unit.			
Dimensions		65 mm (2.56 in) W × 83 mm (3.27 in) H × 126 mm (4.96 in) D	65 mm (2.56 in) W × 83 mm (3.27 in) H × 175.7 mm (6.92 in) D	65 mm (2.56 in) W × 83 mm (3.27 in) H × 135.5 mm (5.33 in) D	
Mass		700 g (24.7 oz)	790 g (27.9 oz)	720 g (25.4 oz)	
Compliance standards		Safety EN61010 / EMC EN61326			
Power supply		AC ADAPTER: Z1008 (100 V AC to 240 V AC, 9.5 VA)			
Accessories			wer cord, light shielding cap, LAN cable (3 m (9. ation disk (CD-R), RGB Laser Utility application p		

<sup>\*1</sup> When measuring directional light sources, please note that the difference in measurement field angles will affect radiance.

Model	Model No. (Order Code)
RGB LASER ILLUMINANCE METER TM6102	TM6102
RGB LASER LUMINANCE METER TM6103	TM6103
OPTICAL POWER METER TM6104	TM6104

\* Microsoft, Windows, Windows Vista, and Excel are registered trademarks and trademarks of Microsoft Corporation in the United States of America and other countries. Note: Company names and Product names appearing in this catalog are trademarks or registered trademarks of various companies.



HEADQUARTERS 81 Koizumi, Ueda, Nagano, 386-1192, Japan TEL +81-268-28-0562 FAX +81-268-28-0568 http://www.hioki.com/E-mail: os-com@hioki.co.jp

HIOKI (Shanghai) SALES & TRADING CO., LTD. TEL +86-21-63910090 FAX +86-21-63910360 http://www.hioki.cn / E-mail: info@hioki.com.cn

HIOKI SINGAPORE PTE. LTD. TEL +65-6634-7677 FAX +65-6634-7477 E-mail: info-sg@hioki.com.sg

HIOKI KOREA CO., LTD. TEL +82-2-2183-8847 FAX +82-2-2183-3360 E-mail: info-kr@hioki.co.jp

HIOKI USA CORPORATION
TEL +1-609-409-9109 FAX +1-609-409-9108
http://www.hiokiusa.com / E-mail: hioki@hiokiusa.com

DISTRIBUTED BY